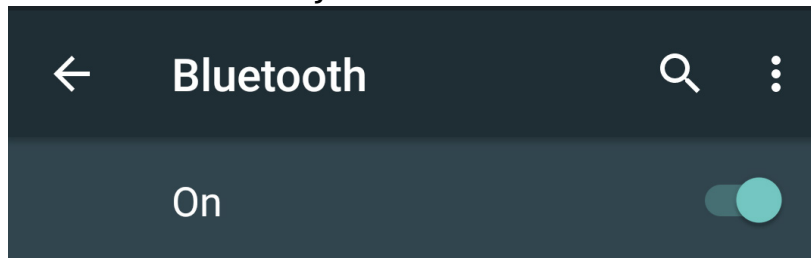


Music Light

How can I pair the Music Light to my device ?

To pair the ARCHOS Music Light with your device, follow the below procedure:

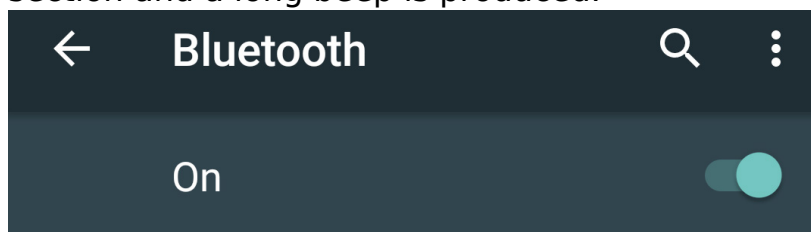
1. Screw the ARCHOS Music Light in the [corresponding location](#) then turn it on. The device beeps twice. It can now be paired.
2. Turn on Bluetooth® on your device and search for the ARCHOS Music Light. Its default name is JSW-XN1.




Available devices

 JSW-XN1

3. follow the [pairing process](#) described in the device's user guide. On an Android™ device, select the device's name to start pairing.
4. Once the ARCHOS Music Light is paired, it is displayed in the paired devices section and a long beep is produced.



Paired devices

 JSW-XN1
Connected



After the pairing process, you can rename your ARCHOS Music Light by pressing the

Music Light

Paired devices

Name

JSW-XN1

Use for



Media audio

FORGET

OK

cogwheel to the right.

Unique solution ID: #1831

Author: Admin FAQ

Last update: 2016-02-16 09:05